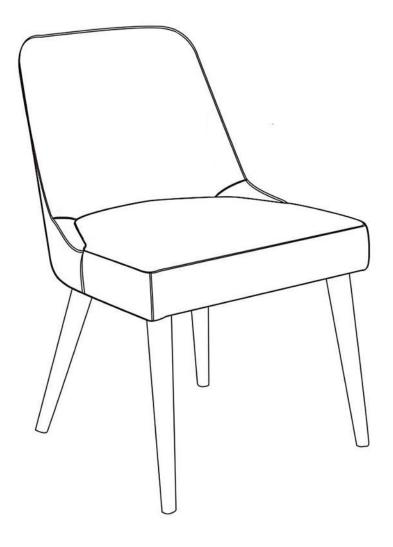
Assembly Manual for KF.Y1093

Dining Chair





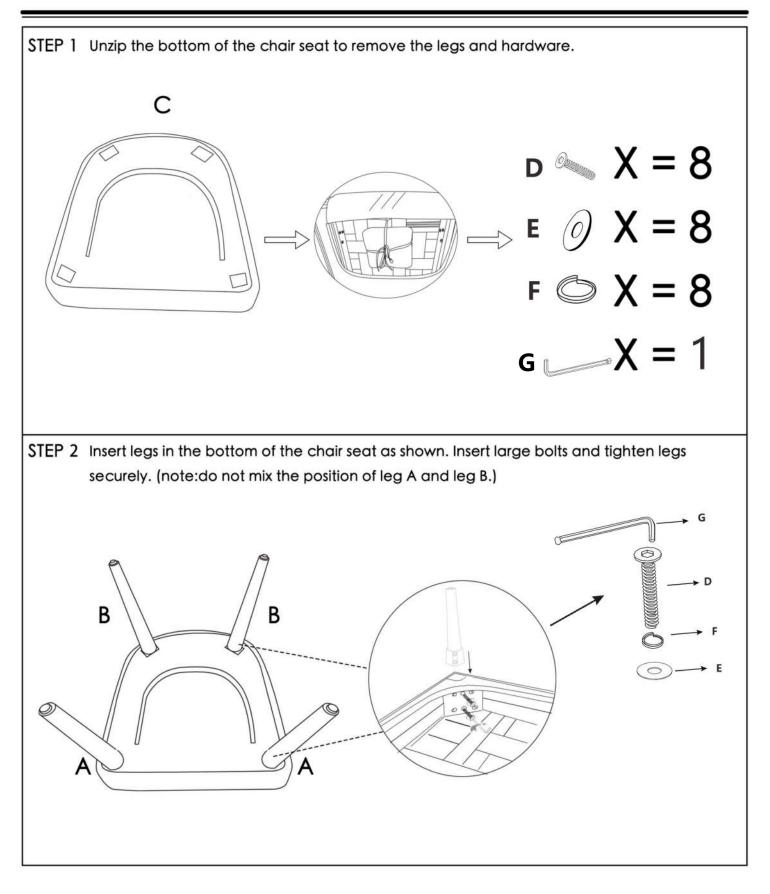
THIS ASSEMBLY MANUAL CONTAINS IMPORTANT SAFETY INFORMATION. PLEASE READ AND KEEP FOR FUTURE REFERENCE.

CHITA

PAR	DRAWING		QTY
A	a a a a a a a a a a a a a a a a a a a	FRONT LEGS(L/R)	2
В		REAR LEGS(L/R)	2
с		CHAIR BODY	1
D	Oliman	LONG ALLEN BOLT	8
E	0	LARGE FLAT WASHER	8
F		SPRING WASHER	8
G		ALLEN KEY	1


Latest Manual Available at <u>Amazon product detail page/Product</u> information/Technical Specification/Installation Manual

CHITA



Latest Manual Available at <u>Amazon product detail page/Product</u> information/Technical Specification/Installation Manual

CHITA



Latest Manual Available at <u>Amazon product detail page/Product</u> information/Technical Specification/Installation Manual



PRODUCT WARRANTY

- ·1-year limited on cover against splitting, peeling, and/or tearing.
- ·1-year limited on internal and external frame structure.
- ·1-year limited on cushioning material, seat springs and mechanism

CARE & MAINTENANCE

Water Based Cleaner 'W': Spot clean using the foam only from a water-based cleaning agent such as a mild detergent or non-solvent upholstery shampoo product. Apply foam with a soft in circular motion. Vaccum when dry.

Do not place furniture in direct sunlight and keep furniture at least 60 cm / 2 feet from heat sources to avoid fading.

Follow Us



@chitalivingofficial



@chitaliving

@chitaliving

@chitaliving

If at any step you need a helping hand, we're always here for you. You can email us, or hop into a live chat on our website - whatever method is convenient for you.



Support@chitaliving.com